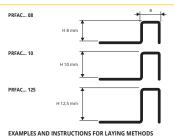
PROFINAL

POLISHED AND SATIN FINISH STAINLESS STEEL AISI 304/1.4301-V2A

PROFINAL is a profile in stainless steel AISI 304/1.4301-V2A polished or satined. It is available in three widths 8, 10 and 12.5 mm. Ideal for joining two types of floor on the same level (e.g. tile/tile or tile/wood), creating a decorative separating profile. It is also suitable as a step nosing or to create a decorative strip in the covering. It protects the edge and withstands high loads and frequent traffic



POLISHED STAINLESS ST. AISI 304/1.4301-V2A with protective film bar length 2,7 lm - pack. 20 Pcs - 54 lm - 10/10 mm

SATIN FINISH STAINLESS ST. AISI 304/1.4301-V2A with protective film bar length 2,7 lm - pack. 20 Pcs - 54 lm - 10/10 mm

Article	H mm		
PRFAC 08	8	,	
PRFAC 10	10		
PRFAC 125	12,5		

Article	H mm	
PRFACS 08	8	
PRFACS 10	10	
PRFACS 125	12,5	

COLOURS

AC - Polished stainless steel AISI 304/1.4301-V2A	ACS - Satin finish stainless steel AISI 304/1.4301-V2A

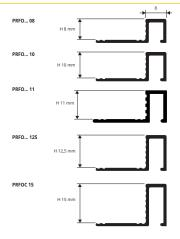
1. Choose the "PROFINAL" with the same height as the thickness of the covering. 2. Apply the adhesive onto the area of application of the profile. 3. Lay and align the profile pressing the perforated flange into the adhesive. 4. Lay the tiles, aligning them so that the top edge of the profile is "flush" with the tile. 5. Use the adhesive to seal any empty interstices.

SUITABLE FOR USE IN CONTACT WITH FOODSTUFFS.

PROFINAL is a profile in natural, polished and chromed brass. It is available in three widths 8, 10 and 12.5 mm. Ideal for joining two types of floor on the same level (e.g. tile/tile or tile/wood), creating a decorative separating profile. It is also suitable as a step nosing or to create a decorative strip in the covering, it protects the edge and withstands high loads and frequent traffic.

PROFINAL

NATURAL, POLISHED AND CHROMED BRASS





NATURAL BRASS thermo packed 5 Pcs bar length 2,7 Im - pack. 20 Pcs - 54 Im

0			
Article	H mm		
PRFON 08	8		
PRFON 10	10		
DDFON 43F	42.5		








POLISHED BRASS thermo packed bar length 2,7 lm - pack. 20 Pcs - 54 lm

Article	H mm		
PRFOL 08	8		*
PRFOL 10	10		
PRFOL 125	12.5		

CHROMED BRASS thermo packed bar length 2,7 lm - pack. 20 Pcs - 54 lm (H 15 mm - 40,5 lm)

Article	H mm	
PRFOC 08	8	
PRFOC 10	10	
PRFOC 11	11	
PRFOC 125	12,5	
PRFOC 15	15	

EXAMPLES AND INSTRUCTIONS FOR LAYING METHODS



1. Choose the "PROFINAL" with the same height as the thickness of the covering. 2. Apply the adhesive onto the area of application of the profile. 3. Lay and align the profile pressing the perforated flange into the adhesive. 4. Lay the tiles, aligning them so that the top edge of the profile is "flush" with the tile. 3. Use the adhesive to seal any empty intersities. Oddation marks may be easily removed by polishing the profiles with specific products to be found on sale such as Said, Smar. and similar

